



# EARNINGS RELEASE 2Q15 and 6M15 08/12/2015



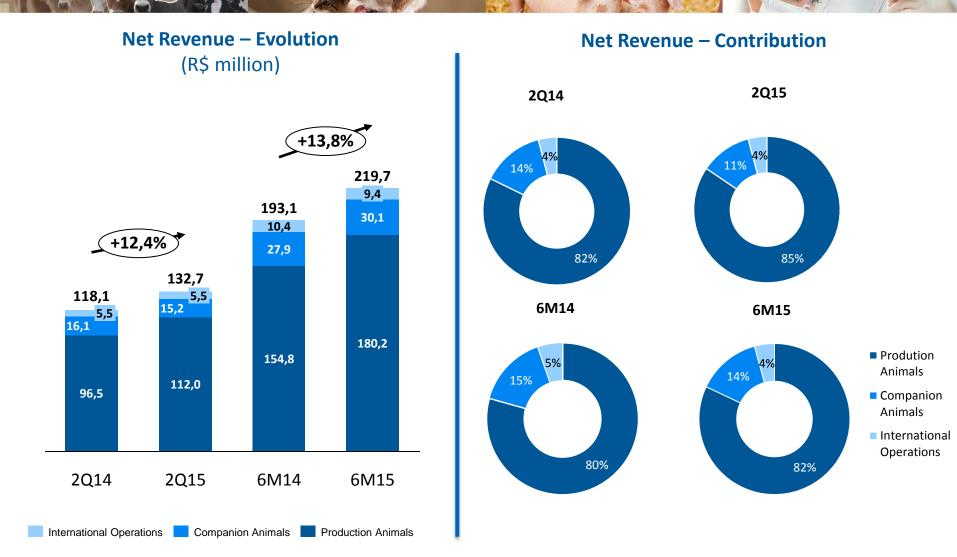
This presentation brings statements about future events that are subject to risks and uncertainties. Such statements are based on our Management's beliefs and assumptions and on information that the Company currently has access to. Statements about future events include information regarding our intentions, beliefs or current expectations, as well as those of the members of the Management Board and Company Directors.

Disclaimers according to the statements and the information about the future also include information about possible or presumed operating results, as well as statements preceded by, followed by or that include the words "believes", "may", "will", "continue", "expects", "anticipates", "intends", "plans", "estimates" or similar expressions.

The statements and information are not guarantees of future performance. They involve risks, uncertainties and assumptions because they are related to future events and, therefore, depending on circumstances that may or may not occur. Future results and value creation for our shareholders may differ materially from those expressed or implied by the statements made about the future. Many of the factors that will determine these results and values are beyond our ability to control or predict.

# PERFORMANCE BY SEGMENT

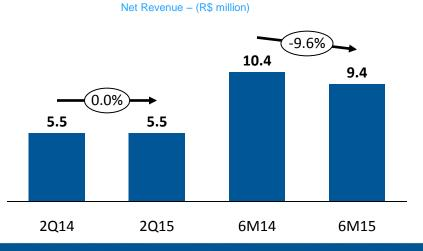




# **NET REVENUE BY SEGMENT**

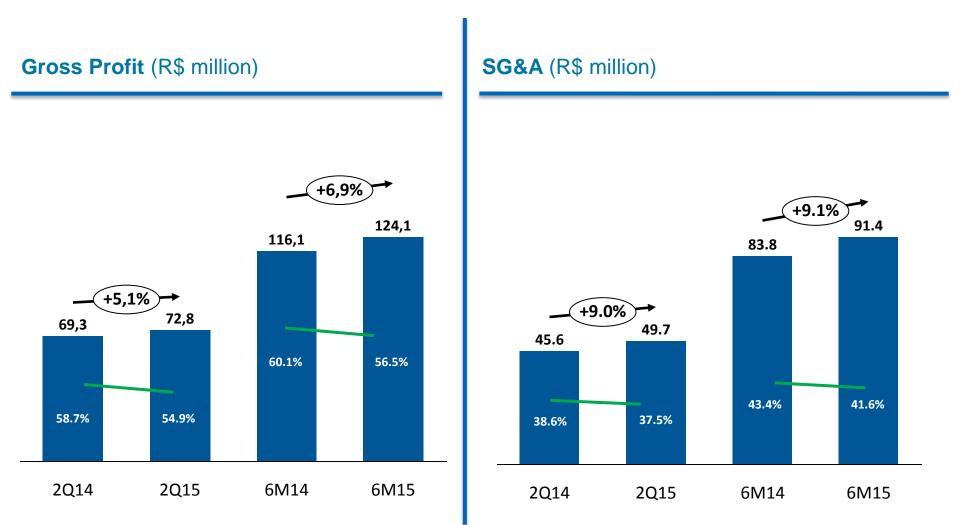






## FINANCIAL PERFORMANCE



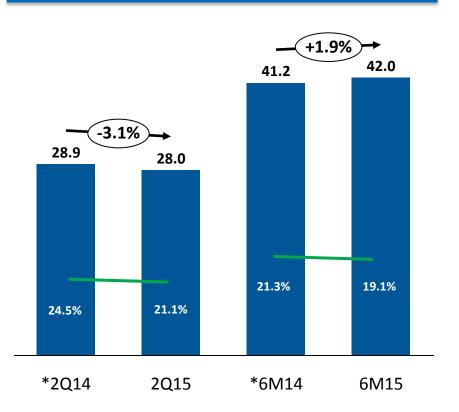


## FINANCIAL PERFORMANCE



13-

#### **EBITDA** (R\$ million)



\* Adjusted.

## FINANCIAL PERFORMANCE



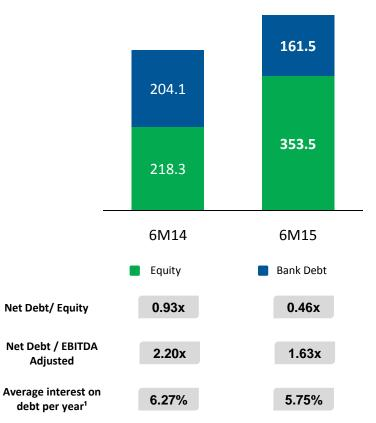
**IR and CS expense Net Financial Expense** (R\$ million) (R\$ million) -28.3% -51.0% -52.9% 5.3 5.1 5.1 3.8 -21.7% 2.5 2.4 2.3 1.8 2Q14 6M14 2Q14 2Q15 6M14 6M15 2Q15 6M15 **Profit from continuing operations** 

(R\$ million) +20.5% +16.0% 26.4 21.9 18.9 16.3 11.3% 12.0% **Profit Margin** 13.8% 14.2% (2Q14 – pro forme) 2Q14 2Q15 6M14 6M15

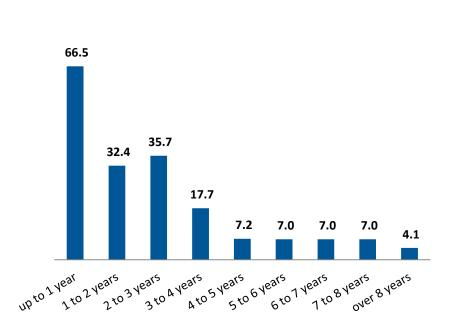
### (R\$ million)

**Bank Debt x Equity** 

**ENDEBTEDNESS** 



#### **Debt Aging** (R\$ million)



- Cash and equivalents of R\$ 19.5 millions.
- Cash and equivalents were reduced due to repayment of loans and financing in 6M15 and it amounted R \$ 72 million.

Note<sup>1</sup>: Average cost calculated on the debt netted of derivatives.

R&D



13-

COR

#### Investments in R&D (R\$ million)







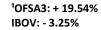


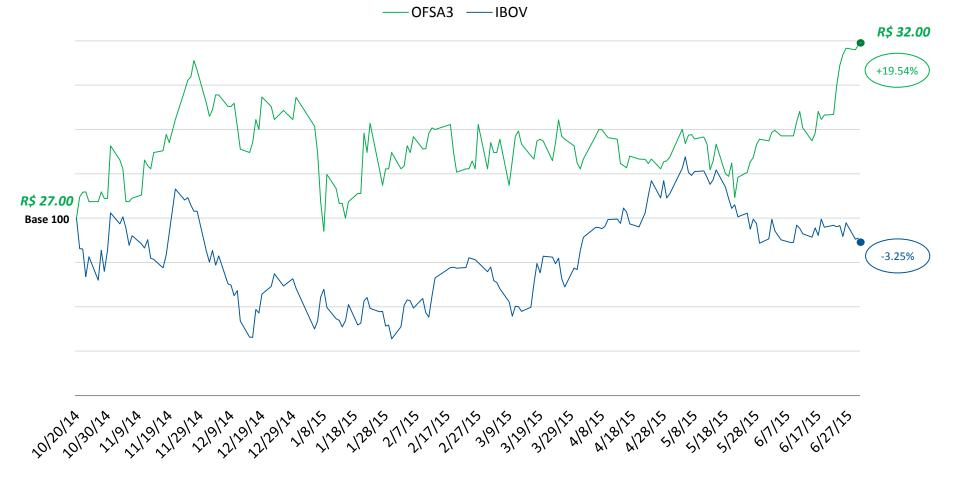
#### **Products Launched in 6M15**

LAUNCHED IN 1° QUARTER OF 2015				
	NAME	Indication	Category	Line
Among Carlos	Lactofur	For the treatment of severe infections in dairy and beef cattle and swine.	Antimicrobial	Production Animals
Mar Of Survey Crystal 2 2 2 2 2 2 2 2 2 2 2 2 2 2 2 2 2 2 2	<b>Ciprolac</b> Dry Cow	For the prevention and healing of mastitis (mammary gland infection) in the dry period, for the cows to produce more milk of a better quality.	Antimicrobial	Production Animals
LAUNCHED IN 2° QUARTER OF 2015				
	NAME	Indication	Category	Line
dama Y Vicino Social Social So	Isocox	For treatment of a disease called black diarrhea, the symptoms of which include blood in the feces of the cattle.	Other	Production Animals
Constitution and a constitution of the constit	Trissulfin SID	For the treatment of infections in intestinal, urinary and respiratory tracts, skin and ear infections and also for the treatment of isospora canis, caused by agents that are sensitive to its	Antibiotic & Therapeutic	Companion Animals

# PERFORMANCE OF THE SHARES



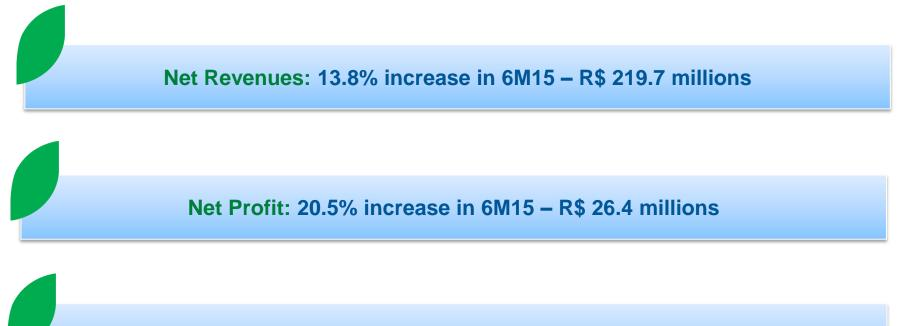




<sup>1</sup>Considering Dividend Distribution







Launches: 4 products in 6M15





### **Investor Relations**

#### Fábio Lopes Júnior

Bruno Menegazzo Isabel Leandro

#### Phone

(16) 3518-2000 ri@ourofino.com ri.ourofino.com